

50,000 – 250,000 SQ FT BUILD-TO-SUIT INDUSTRIAL/LOGISTICS OPPORTUNITY AVAILABLE TO LET JUNCTION 3 M42 (5 MILES)

B98 9EY **REDDITCHGATEWAY.COM** 

REDDITCH GATEWAY





# 





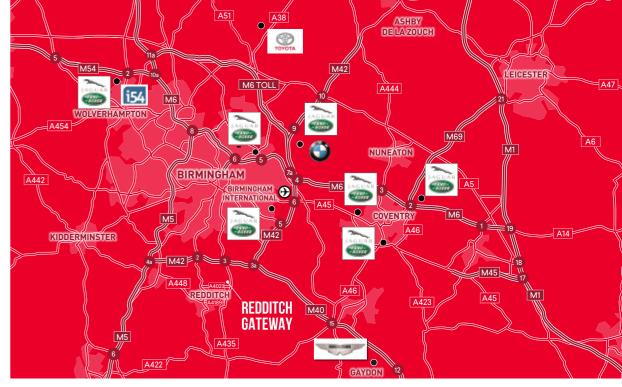


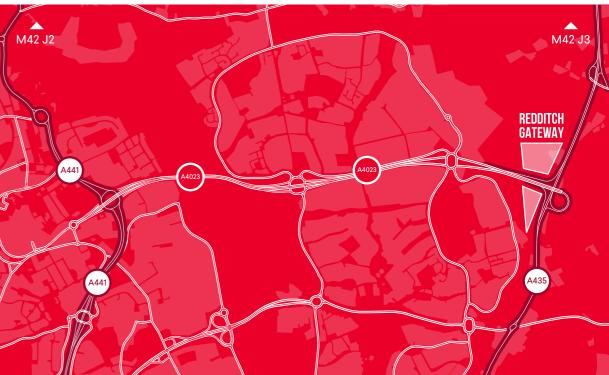












# **LOCATION**

Redditch's location and accessibility is second to none. It is located within close proximity to three major motorways with Junction 3 of the M42 some 4 miles away, giving access to the M40 at Junction 3A M42 (Umberslade Interchange) and the M5 at Junction 4A (Catshill Interchange).

Redditch's internal road system is the result of major investment in the 1960s and 1970s, resulting in smooth movement of goods and vehicles.

## TRAVEL DISTANCES

5 MILES **JUNCTION 3 M42 JUNCTION 2 M42** 6 MILES JUNCTION 3A M42/M40 8 MILES **JUNCTION 4A M5** 11 MILES **BIRMINGHAM** 16 MILES 18 MILES **BIRMINGHAM AIRPORT** M5 J16 **26 MILES EAST MIDLANDS AIRPORT 52 MILES HEATHROW** 102 MILES **CENTRAL LONDON** 114 MILES



### **CAMERON MITCHELL**

cameron.mitchell@burbagerealty.com

### **TOM KIMBELL**

tom.kimbell@burbagerealty.com



**SIMON NORTON** 

simon.norton@colliers.com

**SAM ROBINSON** 

sam.robinson@colliers.com



**CHARLES SPICER** 

caspicer@savills.com

**RANJIT GILL** 

rsgill@savills.com










# REDDITCHGATEWAY.COM

May 2020
These particulars are believed to be correct at the date of publication, but their accuracy is in no way guaranteed, neither do they form part of any contract. All areas are approximate.

designed & produced by  $\mbox{\bf CORMACK}$  - cormackadvertising.com



# REDDITCH **GATEWAY**