

## 160,208 – 286,328 SQ FT TWO NEW INDUSTRIAL / LOGISTICS UNITS

AVAILABLE TO LET / MAY SELL - Q4 2023 JUNCTION 3 M42 (4.5 MILES)

B98 9EU REDDITCHGATEWAY.COM

# REDDITCH Gateway





### CONSTELLATION COLD LOGISTICS

UK-NSI

LEAR CORPORATION

amazon

TO M42 -

# 







# 160,208 -286,328 SQ FT **INDUSTRIAL /** LOGISTICS UNITS

UNIT 1	SQ FT	SQ M
WAREHOUSE	256,880	23,865
UNDER CROFT GF	8,008	744
OFFICE FF	8,008	744
OFFICE SF	8,008	744
HUB GF	2,712	252
HUB FF	2,712	252
TOTAL	286,328	26,601

UNIT 2	SQ FT	s
WAREHOUSE	141,976	13
OFFICE GF	7,588	
OFFICE FF	7,588	
HUB GF	1,528	
HUB FF	1,528	
TOTAL	160,208	14,



QM

142

142





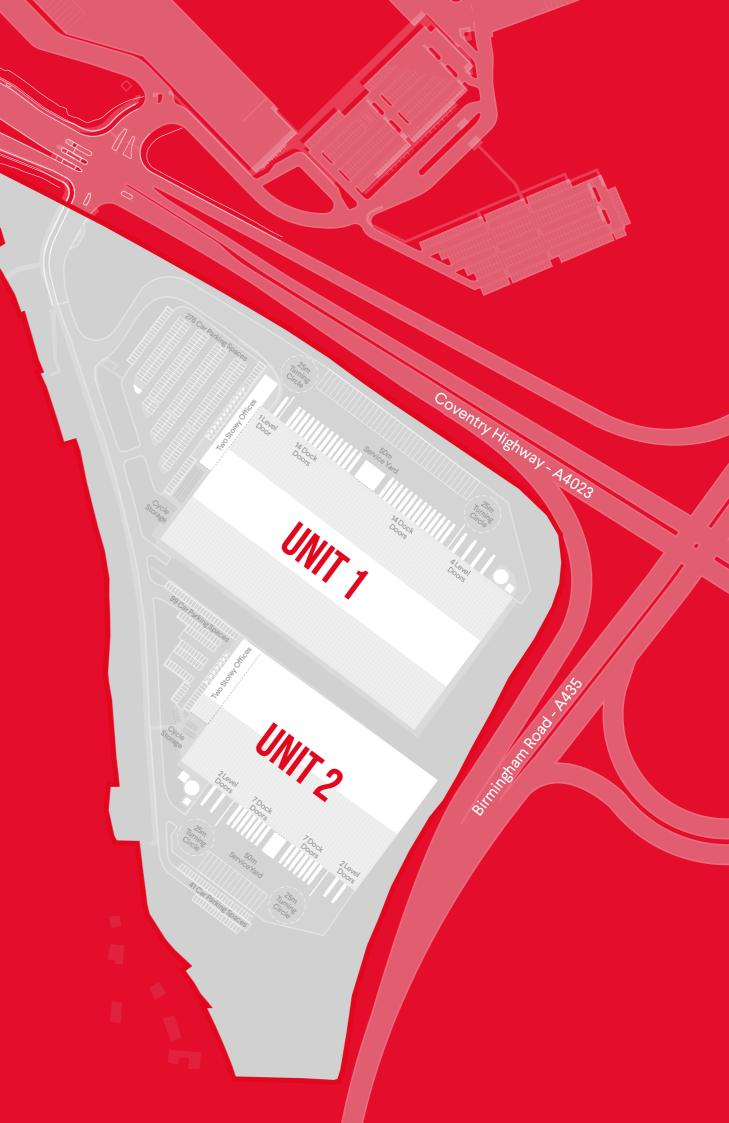
15M CLEAR HEIGHT

EPC **RATING A** 



CAR PARKING SPACES UNIT 1: 276, UNIT 2: 140

LEVEL ACCESS DOORS UNIT 1: 5, UNIT 2: 4



The Redditch Gateway development is an exciting opportunity to build on the town's wealth of engineering and manufacturing expertise. The new development aims to promote and enhance supply chain links and to further develop the skills of the local labour market.

Skill levels in Redditch are also rising as a result of the North Worcestershire Employment and Skills Board (ESB).

Working age population of 53,100.



**60 MIN DRIVE TIME** 

120 MIN **DRIVE TIME** 

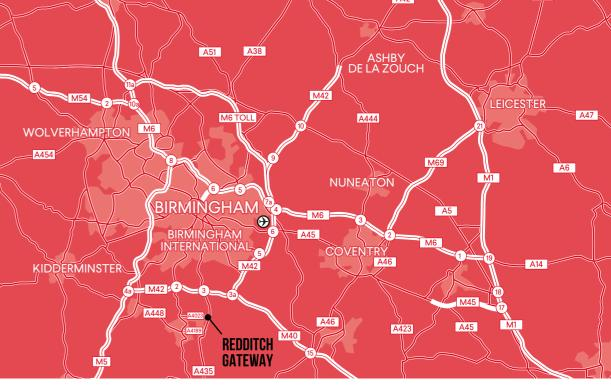
180 MIN **DRIVE TIME** 

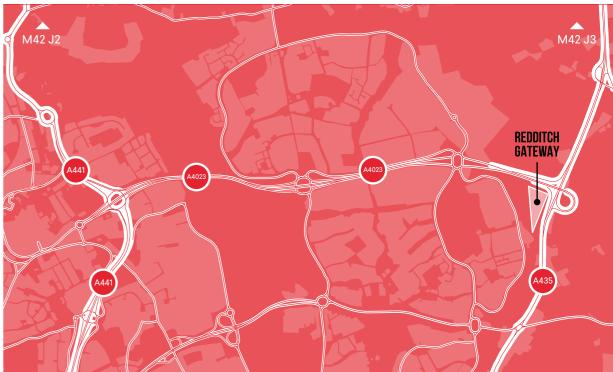
MILTON

A74 (M

REDDITCH

GATEWAY





**B98 9EU** 

# LOCATION

Redditch's location and accessibility are second to none. It is located within close proximity to three major motorways with Junction 3 of the M42 4.5 miles away, giving access to the M40 at Junction 3A of the M42 (Umberslade Interchange) and the M5 at Junction 4A (Catshill Interchange).

Redditch's internal road system is the result of major investment in the 1960s and 1970s, resulting in the smooth movement of goods and vehicles.

///MOOD.WORKS.LEARNS

# **TRAVEL DISTANCES**

JUNCTION 3 M42	4.5 MILES
JUNCTION 2 M42	6 MILES
JUNCTION 3A M42/M40	8 MILES
JUNCTION 4A M5	11 MILES
BIRMINGHAM	16 MILES
<b>BIRMINGHAM AIRPORT</b>	18 MILES
M5 J16	26 MILES
EAST MIDLANDS AIRPORT	52 MILES
HEATHROW	102 MILES
CENTRAL LONDON	114 MILES



+44 20 3328 9080 www.dtre.com

**JAMIE CATHERALL** jamie.catherall@dtre.com +44 (0) 7718 242 693

**RICHARD HARMAN** richard.harman@dtre.com +44 (0) 7776 200 143

**OLLIE WITHERS** ollie.withers@dtre.com +44 (0) 7496 852 526



**PETER MONKS** peter.monks@cbre.com +44 (0) 7766 504 989

**OLIVIA NEWPORT** olivia.newport2@cbre.com +44 (0) 7920 822 081

Blackbrook

Capital



**CHARLES SPICER** caspicer@savills.com +44 (0) 7972 000 105

**CHRISTIAN SMITH** christian.smith@savills.com +44 (0) 7808 784 789

STOFORD

REDDITCH

GATEWAY

# **REDDITCHGATEWAY.COM**

September 2023 These particulars are believed to be correct at the date of publication, but their accuracy is in no way guaranteed, neither do they form part of any contract. All areas are approximate.

designed & produced by CORMACK - cormackadvertising.com